

CELERY

Types

Celeriac: Has a fleshy root. Stalk: Developed for leafy stems. Celery seeds can also be used, but have a slightly bitter taste and a more concentrated flavor.

Selection Info

Look for celery stalks that are pale to bright green and crisp when you pull apart the stalks. Avoid celery with wilted leaves or that has black or brown spots.

Preparation

When ready to use celery, cut off the bottom or base then wash under cool stream of running

water. Cut as desired for use. Celery leaves can also be used and contain many of vitamins and nutrients.

Storage

Short-Term Storage: Celery can be stored unwashed in a plastic bag in refrigerator drawer for up to five days

Long-Term Storage: Celery can be dried and frozen.

Pairings

apple, carrot, mushroom, scallion, tomato, raisin, dill, basil, cumin, parsley, yogurt, cheese, almond, lentils, chicken, rice, seafood, egg



Looking for a source of fresh local fruits and vegetables???... Look here . . . www.purdue.edu/foodlink/about.php

Funding provided by USDA Speciality Crop Block Grant Purdue University Cooperative Extension Service is an equal access/equal opportunity institution



CELERY

Types

Celeriac: Has a fleshy root. Stalk: Developed for leafy stems. Celery seeds can also be used, but have a slightly bitter taste and a more concentrated flavor.

Selection Info

Look for celery stalks that are pale to bright green and crisp when you pull apart the stalks. Avoid celery with wilted leaves or that has black or brown spots.

Preparation

When ready to use celery, cut off the bottom or base then wash under cool stream of running

water. Cut as desired for use. Celery leaves can also be used and contain many of vitamins and nutrients.

Storage

Short-Term Storage: Celery can be stored unwashed in a plastic bag in refrigerator drawer for up to five days.

Long-Term Storage: Celery can be dried and frozen.

Pairings

apple, carrot, mushroom, scallion, tomato, raisin, dill, basil, cumin, parsley, yogurt, cheese, almond, lentils, chicken, rice, seafood, egg



CELERY

Types

Celeriac: Has a fleshy root. Stalk: Developed for leafy stems. Celery seeds can also be used, but have a slightly bitter taste and a more concentrated flavor.

Selection Info

Look for celery stalks that are pale to bright green and crisp when you pull apart the stalks. Avoid celery with wilted leaves or that has black or brown spots.

Preparation

When ready to use celery, cut off the bottom or base then wash under cool stream of running

water. Cut as desired for use. Celery leaves can also be used and contain many of vitamins and nutrients.

Storage

Short-Term Storage: Celery can be stored unwashed in a plastic bag in refrigerator drawer for up to five days

Long-Term Storage: Celery can be dried and frozen.

Pairings

apple, carrot, mushroom, scallion, tomato, raisin, dill, basil, cumin, parsley, yogurt, cheese, almond, lentils, chicken, rice, seafood, egg



Looking for a source of fresh local fruits and vegetables???... Look here . . . www.purdue.edu/foodlink/about.php

Funding provided by USDA Speciality Crop Block Grant Purdue University Cooperative Extension Service is an equal access/equal opportunity institution



CELERY

Types

Celeriac: Has a fleshy root. Stalk: Developed for leafy stems. Celery seeds can also be used, but have a slightly bitter taste and a more concentrated flavor.

Selection Info

Look for celery stalks that are pale to bright green and crisp when you pull apart the stalks. Avoid celery with wilted leaves or that has black or brown spots.

Preparation

When ready to use celery, cut off the bottom or base then wash under cool stream of running

water. Cut as desired for use. Celery leaves can also be used and contain many of vitamins and nutrients.

Storage

Short-Term Storage: Celery can be stored unwashed in a plastic bag in refrigerator drawer for up to five days.

Long-Term Storage: Celery can be dried and frozen.

Pairings

apple, carrot, mushroom, scallion, tomato, raisin, dill, basil, cumin, parsley, yogurt, cheese, almond, lentils, chicken, rice, seafood, egg



Looking for a source of fresh local fruits and vegetables???... Look here . . . www.purdue.edu/foodlink/about.php

Funding provided by USDA Speciality Crop Block Grant Purdue University Cooperative Extension Service is an equal access/equal opportunity institution.

Funding provided by USDA Speciality Crop Block Grant Purdue University Cooperative Extension Service is an equal access/equal opportunity institution.

GRAPE AND CASHEW SALAD SANDWICH

Ingredients

3/4 cup dry roasted cashews (unsalted, coarsely chopped)

1 cup low-fat cottage cheese

1 1/2 cups red grapes (quartered) 1 celery stalk (chopped)

ground black pepper (to taste) 2 tablespoons fresh parsley (chopped)

8 lettuce leaves

8 slices whole-grain bread

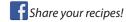
Directions

- In a medium bowl, mix cottage cheese, grapes, celery, cashews, parsley, and ground black pepper.
- 2. Toast bread (optional).
- 3. Spread 1/4 of the salad mix on 4 of the bread slices.
- 4. Add two lettuce leaves to each sandwich, and top with second bread slice, refrigerate up to 5 days.





Learn more about CELERY by scanning the QR code above or by visiting https://extension.purdue.edu/foodlink/food.php?foodurelery



| Nutrition Information | | | | |
|-----------------------|---------------|---------------|--|--|
| Serving Size | 1/4 of recipe | | | |
| | | | | |
| Nutrients | Amount | % Daily Value | | |
| Total Calories | 380 | | | |
| Protein | 19g | | | |
| Carbohydrates | 45g | 25 | | |
| Dietary Fiber | 6g | 15 | | |
| Total Fat | 16g | 25 | | |
| Saturated Fat | 3.5g | 18 | | |
| Sodium | 430mg | | | |
| | | | | |



xtensio

GRAPE AND CASHEW SALAD SANDWICH

Ingredients

3/4 cup dry roasted cashews (unsalted, coarsely chopped)

1 cup low-fat cottage cheese 1 1/2 cups red grapes (quartered)

- 1 celery stalk (chopped)
- ground black pepper (to taste)
- 2 tablespoons fresh parsley (chopped)
- 8 lettuce leaves
- 8 slices whole-grain bread

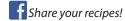
Directions

- In a medium bowl, mix cottage cheese, grapes, celery, cashews, parsley, and ground black pepper.
- 2. Toast bread (optional).
- 3. Spread 1/4 of the salad mix on 4 of the bread slices.
- 4. Add two lettuce leaves to each sandwich, and top with second bread slice, refrigerate up to 5 days.





Learn more about CELERY by scanning the QR code above or by visitin https://extension.purdue.edu/foodlink/food.php?food=celery.



| Nutrition Information | | | | |
|-----------------------|---------------|---------------|--|--|
| Serving Size | 1/4 of recipe | | | |
| | | | | |
| Nutrients | Amount | % Daily Value | | |
| Total Calories | 380 | | | |
| Protein | 19g | | | |
| Carbohydrates | 45g | 25 | | |
| Dietary Fiber | 6g | 15 | | |
| Total Fat | 16g | 25 | | |
| Saturated Fat | 3.5g | 18 | | |
| Sodium | 430mg | | | |
| | | | | |

GRAPE AND CASHEW SALAD SANDWICH

Ingredients

3/4 cup dry roasted cashews (unsalted, coarsely chopped) 1 cup low-fat cottage cheese

1 1/2 cups red grapes (quartered)

1 celery stalk (chopped) ground black pepper (to taste) 2 tablespoons fresh parsley

(chopped) 8 lettuce leaves

8 slices whole-grain bread

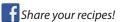
Directions

- In a medium bowl, mix cottage cheese, grapes, celery, cashews, parsley, and ground black pepper.
- 2. Toast bread (optional).
- 3. Spread 1/4 of the salad mix on 4 of the bread slices.
- Add two lettuce leaves to each sandwich, and top with second bread slice, refrigerate up to 5 days.





earn more about **CELERY** by scanning the QR code above or by visiti



| Nutrition Information | | | | | |
|-----------------------|--|--|--|--|--|
| ¼ of recipe | | | | | |
| | | | | | |
| Amount | % Daily Value | | | | |
| 380 | | | | | |
| 19g | | | | | |
| 45g | 25 | | | | |
| 6g | 15 | | | | |
| 16g | 25 | | | | |
| 3.5g | 18 | | | | |
| 430mg | | | | | |
| | % of recip Amount 380 19g 45g 6g 16g 3.5g | | | | |



Extension

GRAPE AND CASHEW SALAD SANDWICH

Ingredients

3/4 cup dry roasted cashews (unsalted, coarsely chopped)

1 cup low-fat cottage cheese 1 1/2 cups red grapes (quartered)

1 celery stalk (chopped) ground black pepper (to taste)

2 tablespoons fresh parsley (chopped)

8 lettuce leaves

8 slices whole-grain bread

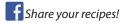
Directions

- In a medium bowl, mix cottage cheese, grapes, celery, cashews, parsley, and ground black pepper.
- Toast bread (optional).
- 3. Spread 1/4 of the salad mix on 4 of the bread slices.
- Add two lettuce leaves to each sandwich, and top with second bread slice, refrigerate up to 5 days.





Learn more about CELERY by scanning the QR code above or by visitin https://extension.purdue.edu/foodlink/food.php?food=celery.



| Nutrition Information | | | | | | |
|-----------------------|-------------|---------------|--|--|--|--|
| Serving Size | ¼ of recipe | | | | | |
| | | | | | | |
| Nutrients | Amount | % Daily Value | | | | |
| Total Calories | 380 | | | | | |
| Protein | 19g | | | | | |
| Carbohydrates | 45g | 25 | | | | |
| Dietary Fiber | 6g | 15 | | | | |
| Total Fat | 16g | 25 | | | | |
| Saturated Fat | 3.5g | 18 | | | | |
| Sodium | 430mg | | | | | |



Extension

5 PURDUE

Extensio