

JUNE 2024 NEWSLETTER

Address:

525 W Beech Street Osgood, IN 47037

Phone:

812-689-6511

Hours:

Monday - Friday 8:00am-4:00pm

Website:

extension.purdue.edu/ripley

Facebook:

Purdue Extension - Ripley County Ripley County 4H Fair

Instagram:

@ripleycountypurdueextension



Ripley County Staff

David Osborne

County Extension Director Ag & Natural Resource Educator 4-H Youth Development Educator osbornda@purdue.edu

Baylee Dwenger

Health & Human Science Educator 4-H Youth Development Educator bdwenger@purdue.edu

Brenna Sarringhaus

Office Manager bsarring@purdue.edu

Nancy Ricke

Program Assistant ricken@purdue.edu

It is the policy of the Purdue University Cooperative Extension Service that all persons have equal opportunity and access to its educational programs, services, activities, and facilities without regard to race, religion, color, sex, age, national origin or ancestry, marital status, parental status, sexual orientation, disability or status as a veteran. Purdue University is an Affirmative Action institution. This material may be available in alternative formats.

Calendar of Events



JUNE

SUNDAY	MONDAY	TUESDAY	WEDNESDAY	THURSDAY	FRIDAY	SATURDAY
						1
2 2:00 Shooting Sports Meeting 5:00 4-H Pioneers Meeting 4:00 Pierceville Haypals Meeting	3 6:45 Busy Bees Meeting 7:00 Country Kids Meeting Jr Staff Arrive	4 6:30 Ripley Wranglers Meeting CIT/Campers Arrive	5 6:00PM Do		7 Camp	8
9 2:00 Naopleon Country Club Meeting	10 7:00 Faithful Workers Meeting 7:00 Morris Shamrocks Meeting	11	12 6:00PM Do	13 g Practice	14	15
16 1:00 Dream Seekers Meeting 2:00 Dog Show	17	18	19 6:00 Jr. Leader Meeting	20	21	22 9:00 Tractor Practice 9:00-12:00 Mini 4-H Day 1:00 IQLC Training
23	24 7:30 Fair Board Meeting	25	26	27	28	29 County Tractor Contest

Can you find the four H's hidden in the newsletter?











Club Meeting Resources:

Song:Boom Chicka Boom

(Repeat after me song)
I said a-boom chicka boom
I said a-boom chicka boom
I said a-booma chicka rocka chicka rocka
chicka boom

Uh huh Oh yeah

One more time

Janitor style
I said a broom sweep-a broom
I said a broom sweep-a broom
I said a broom sweep-a mop-a sweep-a mop-a sweep-a broom
Uh huh
Oh Yeah
One more time

Barn-yard style
I said a moo chicka moo
I said a moo chicka moo
I said a moo chicka watch your step, don't

track it in the room Uh huh Oh Yeah

One more time

Race Car Style
I said a vroom shifta vroom
I said a vroom shifta vroom
I said a vroom shifta grind-a shifta grind-a shifta vroom

Health & Safety Tip

Grain Bin Safety

Why?

Grain bins are great for storing grain or feed but they can be dangerous especially if it is being filled or emptied.

When?

Keep in mind these safety measures anytime you are near or working with Grain Bins.

How?

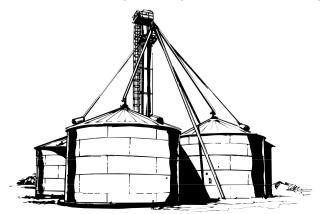
One of the most important rules to remember is that **no one should ever go inside a grain bin that is being loaded or emptied**. Flowing grain is like quick sand. It can trap, bury, and suffocate someone in just seconds. Anytime you have to enter a grain bin, take the following precautions:

- · shut off and lock out the power
- use a safety harness and safety line
- wear a dust filtering respirator
- be sure there are several people available outside of the bin in case there is an emergency

Other considerations to help keep people safe around grain bins may include:

- labeling the bins to warn of entrapment hazards
- lock entrances to grain bins to keep bystanders and children out
- install ladders inside all bins

Source: Community Safety Net Rural Safety



FairEntry Information

It's the time of year where we now ask 4-H members to complete FairEntry. Fairentry is the system we use to enter what projects you are bringing to the fair, make show bills, create judges packets, input results, and so much more.

It is highly important that you complete FairEntry by July 8th to be fully eligible to compete at the fair. According to the Indiana State 4-H Policies and Procedures Section 4.6 Exhibition Deadlines, 4-H members who make no attempt to complete FairEntry, the following rules apply: For livestock projects: "Those missing this deadline may exhibit and will have opportunities to receive feedback from the judge. Youth may still participate fully in showmanship classes." For non-livestock projects: "Those missing the deadline may compete and the highest placing is 'blue'."

If additions or corrections are needed after the 4-H member has attempted to complete FairEntry, these will be made without affecting the 4-H members participation. Please let the Extension Office know of any changes as soon as possible.

Helpful Tips:

- We suggest using Fire Fox or Chrome to complete FairEntry. Internet Explorer doesn't work well with FairEntry.
- Remember you will use your 4-H Online Login Email and Password to access FairEntry.
- You must be enrolled in a project in 4-H Online before you can add an Exhibit for the project in FairEntry. If you need a project added into 4-H Online please contact the office.
- Double check that all exhibitors have all their entries created before submitting! Once you
 click "Submit," you will not be able to make any changes online. You will not be able to add
 another exhibitor or any more entries until the first submission is processed. Each
 submission is reviewed by a staff member and either approved or sent back.
- If you have questions or need to make a change please just give us a call, we are open Monday Friday 8AM-4PM except for Holidays.

Attached at the end of the Newsletter is a "Step by Step Guide for Entering Exhibits in FairEntry System." This guide should help with 4-Hers registering all projects.

FairEntry Information

There is often times confusion between 4-HOnline and FairEntry. Please use the infographic to the right and the FAQ section below to help. if you have further questions don't hesitate to give us a call at 812-689-6511

Frequently Asked Questions:

"Who all must complete FairEntry"

All 4-H members who are exhibiting a project or animals at the fair must complete FairEntry. Mini 4-H members are not required to complete FairEntry but are highly encouraged to as it is good practice for the future.

"What all should I enter into FairEntry?"

You should have 1 entry per exhibit hall project and 1 entry per animal that you plan to show at the fair. Don't forget to include entries for event type projects such as pocket pet, communications, and fashion revue.

"When do I complete FairEntry?"

FairEntry is open until July 8, 2024. If you have corrections after this date please contact the office ASAP.

"Where do I go to complete FairEntry?"

In a web browser, preferably Chrome or FireFox, search:

http://ripleycountyindiana.fairentry.com

"Why do I have to do FairEntry?"

FairEntry is the System we use to let us know exactly what you're bringing to the fair. It also allows us to input results during the fair and share that information with the public.

"Didn't I already do that?"

You have likely completed half of the registration process through 4-H Online which is our Enrollment tool and Animal Identification tool. This FairEntry Process helps to tell us what exact projects or animals you are bringing to the fair.





4-H Online vs. **FairEntry**



When do we need to use them? Why do we use them both?

4-H Online

FairEntry

Who?

- Parents/ Families
- ALL 4-H Members
- ALL Program Volunteers
- Specialty Groups

Who?

- · 4-H Fair Exhibitors
- Superintendents
- · Fair Judges
- · Check-in Volunteers
- · Media Outlets for Fair Results

What?

- Animal Identification
- · Selecting project areas to
- 4-H Trips and other events
- 4-H Scholarships Application
- · Club rosters for 4-H Leaders

What?

- Preparation for county fair
- County Fair Project Labels
- State Fair Qualifying Entries
- Livestock Show Bills
- · Organization of Fair Results

When?

From start to end of the program year: October through September.

When?

Fair Season: Typically May through August

Where?

https://v2.4honline.com/

Where?

Direct link provided by county

https://fairentry.com/Public/ FindYourFair

Why?

- · To express interest in the 4-H Program
- Improved communication between County and State and 4-H Families

Why?

- · Prepare for county and state fair
- · Get accurate numbers for project display purposes, and stall assignments








State Fair Information

The 2024 Indiana State Fair will be August 2-18.

The State Fair will be closed on Mondays but open Tuesday - Saturday. This year's theme is The Art & Nature of Fun. For more information on the 2024 Indiana State Fair please visit their website: www.indianastatefair.com/p/state-fair

If you wish to show at the Indiana State Fair either in a 4-H Show or an Open Show, please see the animal entry books on the livestock page of the Indiana State Fair website:

www.indianastatefair.com/p/state-fair/livestock



Additional information about the Indiana State Fair 4-H Shows an be found at this Purdue Extension Website: extension.purdue.edu/4-H/projects/animal-identification



ROAD TO THE STATE FAIR4-H LIVESTOCK COMPETITIONS

STEP 1 PRE-PURCHASE

- Join 4-H if you haven't done so already and enroll in the project you wish to exhibit.
- 4-H Enrollment can be completed in 4-H Online by clicking here



STEP 4 CHECK-IN

On-site at Indiana State Fair

- Animal ID is verified against records in 4-H Online
- Vet Check
- Animal Affidavit & Animal Husbandry Form is turned in
- Quality Assurance Program verification is completed
- Breed paperwork is verified, if applicable

STEP 2 POST-PURCHASE

- Ensure proper Animal ID requirements can be found here.
- Ensure Exhibition Health Requirements are met requirements can be found here
- Begin utilizing Animal Husbandry
 Form Form can be found here



STEP 3 EARLY SUMMER

- DNA due to local extension office by May 15
- Input Animal ID information into 4-H Online by May 15
- ISF Entry opens via Exhibitors Corner on May
 16. The County of the
- Complete Quality Assurance Training prior to respective county fair



MAY 15 All Beef and Dairy Cattle, Goats, Horses, Llamas, Sheep, and Swine must be identified in 4-H Online.

IMPORTANT AND Beef and Dairy Cattle, Meat Goats, Sheep, and Swine DNA Hair Samples must be submitted by local County DATES

Extension Office.

MAY 16 Indiana State Fair Entries Open Entries can be made in Exhibitors Corner.

JUNE 1 Animal Information available in Exhibitors Corner.



State Fair Information



Indiana 4-H Approved Animal Grooming Assistance:

If you plan to assist 4-H member who are not immediate family (father, mother, siblings) with grooming animals at the Indiana State Fair, you must complete the Indiana 4-H Approved Animal Grooming Assistance Program. For 2024 **only** there are two different options for becoming an Indiana 4-H Approved Animal Grooming Assistant. This process will be changing in the 2024- 2025 Indiana 4-H Program Year. Please review the options below to ensure you complete the necessary process.

Option 1: If you are new to the program complete the 5 Animal Ethics and Adult Expectations online modules attached in this Qualtrics Survey, complete your application via this Qualtrics Survey, and also submit a copy of your valid Indiana driver's license via this Qualtrics. Located here: https://purdue.ca1.qualtrics.com/jfe/form/SV_2ugO9kFH9ENJWWa

Option 2: If you completed the program in 2023, please select that option to proceed to complete the Adult Expectations, application and submit your valid Indiana driver's license. https://purdue.ca1.qualtrics.com/jfe/form/SV_2ugO9kFH9ENJWWa If you are unsure if completed the program in 2023, please contact your local Extension Office to have them check the list.

Pen Reservations

Any 4-H member exhibiting beef, dairy, goats, llama & alpaca, rabbits, sheep swine or poultry must complete and turn in the 2024 Pen reservation form. This form was sent in the mail, if you did not receive it call the office! Pen Reservations are due to the Extension office by Monday, July 1st at 4:00PM. There is a drop box outside the office to turn them in after hours or they can be returned by mail. There will be a \$25 late fee for anyone who does not return them on time.

Rabbit Meat Pen ID Day

ID Day for Meat Pen Rabbits and Fryer classes is July 12th from 6:30 - 8PM. All meat pen or fryer rabbits **MUST** attend!!! To have a meat pen, you must also exhibit 2 other adult rabbits. Contact the leaders with questions.



Mini 4-H Day Camp



4-HDAY

JUNE 22 9 A.M. - 12 P.M. RIPLEY COUNTY FAIR GROUNDS



REGISTRATION STARTS AT 8:30 A.M.

Register online!

https://RipleyMini4HDaycamp24.4honline.com

For more info: (812) 689-6511 or ripleyces@purdue.edu



SNACKS



Extension - 4-H Youth Development



If youth are in need of accommodations to attend this program, please contact Baylee Dwenger prior to Mini 4-H Camp at 812-689-6511 bdwenger@purdue.edu by June 10. EA/EOU



Manuals, Project Books, & Record Sheets



Beginning this year, manuals, project books, and record sheets will need to be picked up from the extension office. Club leaders may compile a list of club members who need books and share this list with the office to schedule a pick up. However, the office will not be pulling books for every 4-H member because often times we must refile many books that people do not pick up. You may be thinking "I need my books!" What should you do? There are two options:

- 1. Come by the office between 8:00 and 4:00 on a weekday. If you're coming for books, consider letting us know a head of time and we can pull what you need before you get here. Our number is 812-689-6511.
- 2. Communicate with your club leader. Ask if there are other members in you club that may also need books. Club leaders can give us your names and we can compile a pick up for your club.

CPA Wanted

The Ripley County 4-H
Corporation Board is in search of
a CPA to conduct an audit and
review of our accounts. If you or
someone you know is interested in
assisting with this, please contact
the extension office at 812-6896511.

Electric Kits



There is a very limited supply of electric kits available in the office. Please call the office to find out if your division is available. Electric kits can also be ordered at

www.eeinabox.com.

(Click "Shop our Products, then in the left column at the bottom find "4-H Project Ideas")

2024 Miss Ripley County Applications



Applications are available at the office for the 2024 Miss Ripley County Pageant. Applicants must be at least 16 years of age and under 21 as January 1st, 2025. All applications must be postmarked or dropped off to the office by June 3rd, 2024. This year, the 2024 pageant will be on Sunday, July 14 at 6:30PM.



Scholarship Winners



CONGRATULATION TO OUR 2024 SCHOLARSHIP WINNERS

EMILEE KNUEVEN - 4-H CORPORATION BOARD SCHOLARSHIP

KINSEY ROHLS - 4-H CORPORATION BOARD SCHOLARSHIP

SYDNEY ROHLS - 4-H CORPORATION BOARD SCHOLARSHIP

CLARK DWENGER - BRIAN EVANS MEMORIAL SCHOLARSHIP

JULIA MEYER - OSGOOD LIONS CLUB 4-H SCHOLARSHIP

CHLOE HUNTER - VERSAILLES LIONS CLUB 4-H SCHOLARSHIP

EVA STRUEWING - RIPLEY COUNTY 4-H TRACTOR SUPPLY



PAPER CLOVER SCHOLARSHIP



Handbook Updates

There have been some date changes and revisions to our 2024 Ripley County Handbook. As a reminder our handbook can be found on your Ripley County Purdue Extension website at https://extension.purdue.edu/county/ripley/4h-ripley-county.html or paper copies are available at the Extension Office,



Ripley County Purdue Extension website

Page 10

- Beef Rules Clarification to beef classes/breeds.
 Addition of rules for the new Junior Calf Class and Beef Feeder Steer Class.
- Mini 4-H Day June 22nd (previously June 15th)
- Tractor Practice June 22nd at 9AM (previously June 15th)
- Indiana Quality Livestock Care class June 22th at 1PM (previously June 15th)
- Dog Show June 16th at 2PM (previously June 15th)
- **Grievance policy** The Grievance Policy has been updated to reflect the Indiana State 4-H Policies and Procedures Section 4.12.

INDIANA 4-H QUALITY LIVESTOCK CARE

To exhibit BEEF CATTLE, DAIRY CATTLE, SWINE, SHEEP, MEAT GOATS, DAIRY GOATS, POULTRY, and RABBITS, 4-H members must be certified through the Indiana 4-H Quality Livestock Care training OR the online Youth for the Quality Care of Animals program (YQCA).

- 1. This certification must be done an annual basis
- 2. Members must be registered **BEFORE** attending a training
- 3. Members may attend any training dates listed on this flyer
 OR a training in another county
 - OR complete the online YQCA training (Proof of YQCA completion must be submitted to the Extension Office by July 13!)

Training Dates

Training Locations

May 4, 2024 10:00am

June 22, 2024 1:00pm

July 13, 2024 10:00am

Homemakers Building at the Ripley County Fairgrounds

To register for the Indiana 4-H Quality Livestock Care program, please use https://v2.4honline.com.

Those planning to be certified through the YQCA program, will register at www.yqcaprogram.org and will present their completion certificate to their 4-H Educator.

If you need to request special accommodations, please contact the Extension office

Purdue University is an equal opportunity/equal access/affirmative action institution.

Under your 4-H members profile, go to events. *Find "Ripley County 4-H Quality Livestock Care," then select the training date you will attend.

2024 Animal Dates

				P)	
Animal	ID Day	4-H Online Due	Check-In	Show	Release
Poultry	None	None	Saturday, July 20, 2024 2pm – 5pm	Sunday, July 21, 2024 3pm	Friday, July 26, 2024 8pm*
Beef Set-Up will be Friday, March 8 @ 5pm	Saturday, March 9, 2024 9am - 11am	May 15, 2024	Sunday, July 21, 2024 6am – 2pm	Wednesday, July 24, 2024 10am	Friday, July 26, 2024 8pm*
Dairy	None	May 15, 2024	Sunday, July 21, 2024 6am – 2pm	Monday, July 22, 2024 9am	Friday, July 26, 2024 8pm*
Dairy Feeder	Saturday, May 4, 2024 8am – 11am	May 15, 2024	Sunday, July 21, 2024 6am – 2pm	Monday, July 22, 2024 11am (or following Dairy)	Friday, July 26, 2024 8pm*
Goats	Saturday, May 4, 2024 8am – 11am	May 15, 2024	Sunday, July 21, 2024 6am – 2pm	Thursday, July 25, 2024 Dairy- 9am Meat- 1pm Pygmy- 5pm	Friday, July 26, 2024 8pm*
Llama & Alpaca	None	May 15, 2024	Sunday, July 21, 2024 6am – 2pm	Tuesday, July 23, 2024 9am	Friday, July 26, 2024 8pm*
Horse & Pony	None	May 15, 2024	Friday, July 19, 2024	See H&P Leaders	Friday, July 26, 2024 8pm*
Pocket Pets	None	May 15, 2024 (Form w/ Picture must be turned into Office.)	At Show	Saturday, July 13, 2024 2pm	After Show
Rabbit	All Rabbits: Saturday, May 4, 2024 8am – 11am Meat Pen Only: Friday, July 12, 2024 6:30 – 8:00 pm	May 15, 2024 (for adult rabbits)	Sunday, July 21, 2024 6am – 2pm	Wednesday, July 24, 2024 5pm	Friday, July 26, 2024 8pm*
Sheep	Saturday, May 4, 2024 8am – 11am	May 15, 2024	Sunday, July 21, 2024 6am – 2pm	Monday, July 22, 2024 6pm	Friday, July 26, 2024 8pm*
Swine	None	May 15, 2024	Sunday, July 21, 2024 6am – 2pm Barrow weigh in Tuesday, July 23, 2024 8am-10am	Tuesday, July 23, 2024 Gilt- 1pm Barrow- 5pm	Friday, July 26, 2024 8pm*
Cat	None	Bring Form to Show	At Show	Monday, July 22, 2024 3pm	After Show
Dog	None	Bring Form to Show	At Show	Sunday 19, June 16, 2024 2pm	After Show

Barn Set-Up will be Saturday, July 13, 2024 @ 8:00 AM

Clean Up will be Saturday, July 27, 2024 @ 8:00 AM

SEI Communications





If you're a member of the Southeastern Indiana Rural Telephone Cooperative and your 4-Her plans to have an animal in the 4-H Livestock Auction, please fill out the form at the link below. Please submit the form at least 2 weeks before the livestock auction!

https://www.seicommunications.com/4-h-application-form/

4-H Volunteer Opportunities

Ripley County 4-H is always welcoming new volunteers! If you have any question or are interested in starting the process of becoming a new volunteer, please contact the Extension Office. The 4-H program would not be such a success without the help of all our wonderful 4-H volunteers!







Gun & Archery 2023-24

Date	Location	Time	
May 19, 2024	Sunman Fish & Game	2:00-4:00 PM	Archery & Guns
Jun. 2, 2024	Sunman Fish & Game	2:00-4:00 PM	Archery & Guns

Contest and Family Fun Day: July 13th, 2024 Time: Noon-4pm @ Coon Hunters Lodge

Shooting Sports Leaders

Michael Luers
Pistol
812-756-2999
Luers48@gmail.com

Daren Sarringhaus Shotgun 812-212-1060 dsarringhaus1975@gmail.com Randy Kramer Shotgun 812-209-9218

Jim Luers *Rifle* 812-852-2178 Luers48@gmail.com Mike Weiler Archery 812-569-0533 mikeweiler@etczone.com

Bill Jordan
Marksmanship
317-525-1102
whjordan333@gmail.com

facebook.com/RipCoShootingSports

4-H Marksmanship Schedule at Laughery Valley Fish and Game Club

Wednesdays from 6:00PM-8:00PM

May 26

June 5

July 3

July 10

July 17

July 31

August 7

August 14th

(4) (4) (4) (4)

2024 TRACTOR SCHEDULE

JUNE 22, 2024 @ 9:00AM

Practice - Ripley County Fairgrounds
*Bring tractor book

Contact the
Extention Office
at 812-689-6511
or a Tractor
Leader with
questions.

JUNE 29, 2024, Registration @ 7:30AM

County Tractor Contest - Ripley County Fairgrounds

*Turn in tractor book

JULY 27, 2024 @ 7:00AM

Area Tractor Contest - Decatur County Fairgrounds



PURDUE UNIVERSITY

> xtension - 4-H Youth Development

> > 2024
> > RIPLEY COUNTY
> > BOW WOWS

TRAINING DATES:

Every Wednesday & Thursday @6PM Starting April 17th

(Check FB or call office for updates & cancellations)

2024 DOG SHOW JUNE 16TH @ 2PM



Ripley County
4-H Bow
Wows Dog
Club

RIPLEY WRANGLERS 2024 CLUB CALENDAR

Updates will be added throughout the year to our calendar.

Watch Facebook, Remind and come to meetings to get the latest info!

May 7, 2024 - CLUB MEETING Work Detail, Stall Clean Up, 1st of 3 Safety Meetings,

Demonstrations: Hadley Carfield, Kinley and Madison Menchhofer and Sydney Finney

May 8, 2024 - 6-8 pm Open Ride/Clinic (To Be Announced)

May 11-12, 2024- Ripley Wrangler's Spring Show Clinic and Sleepover. Clinic will begin on May 11th at 10am with 4-Hers and horses ready in the arena. Please bring your lunch with you. Horses go home after Clinic is finished (around 3:30pm) Dinner in the Horse Barn will be served at 5:30pm with a Parent/Leader Meeting at 6:30pm. 4-Hers will stay at the barn during the meeting with Leaders. Sleepover begins after the Parent/Leader Meeting. Sleepover Pick up will be at 9am, Sunday May 12th.

May 15, 2024: 4-H Online DUE DATE! Animal Lease Agreements DUE to Leaders! Last day to drop or add projects online and turn in your Animal Lease Agreements.

<u>May 16 - July 8:</u> Fair Entry can be completed during this time. Make sure you enter ALL of your projects information, including ALL of your animals is critical! For Horse and Pony, If you are NOT PLANNING ON GOING TO STATE FAIR with your horse, you only need to sign up for ONE class to participate in with your horse. We use the Fair Show Bill, which you fill out, as the official form for you to enter the Ripley County Fair classes.

May 19, 2024 - 4-6 pm Open Ride/Clinic (To Be Announced)

June 4, 2024 - CLUB MEETING 2nd of 3 Safety Meetings, Area 14-H Prep Completed Fair Showbill, Stall Reservations and Stall Fees are DUE Today! *Demonstations*:

June 6, 2024 - 6-8 pm Open Ride/Clinic (To Be Announced)

June 8-9, 2024 Area-1 Horse and Pony Show @ Ripley County Fairgrounds.

Our club is NOT in charge of this Show, however we encouraged you to attend to prep for Fair!

June 17, 2024 - 6-8 pm Open Ride/Clinic (To Be Announced)

July 2, 2024- CLUB MEETING Pre-Fair Meeting: ENCOURAGED to ATTEND! Stall

Reservations, Stall Fees AND Completed Class Entries DUE! Last of 3 Safety Meetings, Fair

Week Prep and Job Duty Sign Up. Demonstrations: Kearney and Henley Simon

July 8, 2024 Last day to enter your project information on Fair Entry!

July 14, 2024 - 4-6 pm Open Ride/Clinic (To Be Announced)

July 19,2024- 6-8pm Ripley County Fair 2024: Move into the Osgood Fairgrounds with your

Horse/Pony. Need to bring your horse to the Booth before putting it in the assigned stall. Bring your paperwork to turn in. (Vaccine Paperwork, High Point Sheet, Trail Riding Hours

Sheet, Sponsors, Class Changes and Horseless Horse Project (if applicable)

July 20, 2024- 1pm English and Trail Show

July 21, 2024 - 10am Western Show

July 22, 2024 - 6pm Mini 4-H, Versatility and Driving Show

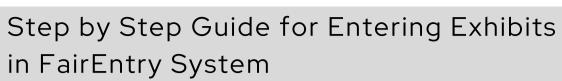
July 23, 2024 - 6pm Contesting

July 24, 2024 - 6pm Freestyle Show

July 25, 2024 - 6pm Fun Show

<u>July 26, 2024</u>- 6:30pm Family Pitch In Dinner and Awards Banquet. Horses/Ponies will be dismissed from the Fairgrounds following the Banquet

Feel free to reach out with any questions to the Club Superintendents/Leaders: Monica Hansen (812)756.0200 and Greg Bonfer (812)621.1015.





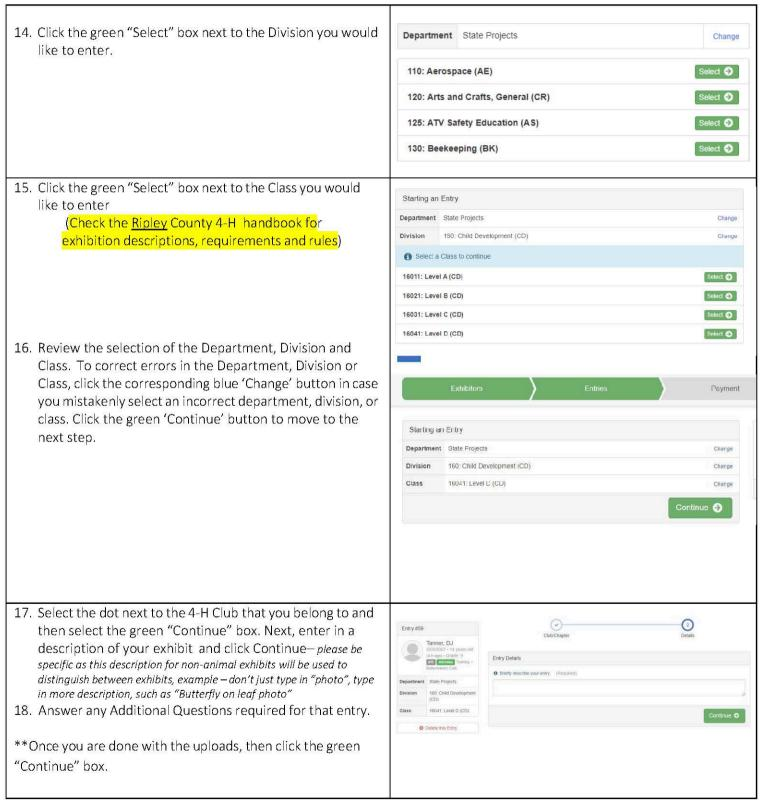
Register for the Ripley County 4-H Fair: May 16 – July 8, 2024

Go to https://fairentry.com/Fair/SignIn/19551 Recommended browsers: Google Chrome or Mozilla Firefox. Older versions of Internet Explorer may cause unexpected results. Register all entries for each exhibitor in the family before proceeding to the Payment section. Be sure to click "submit" when you have completed your entries. Entries are not final until they have been submitted.	4-H Exhibitor and 4-H Staff Sign-In WA-H ONLINE Sign in with 4HOnline
2. Select the "Sign in with your 4-H Online" option — the GREEN box	
 A separate box will pop up where you can enter the login email address and password from 4HOnline. (If you don't remember your password, you will need to select the "I forgot my password" option to get a temporary one emailed to you. If your email address has changed, log in using the old email address and change it in 4-H Online.) Click the "Sign in" box. This will take you to the Welcome screen, where you will need to select the group box to "Regis Registration" 	iii actr.dronline.com/Login1403d40706f707573d474727555266170605b6573d3537413D45 iiii State Lugo iii Login iii Password Stgn in You are connected to TEXA \$Lill&R Variant 2010 2022 - RegistrationVax LLC
need to select the green box to "Begin Registration." SECTION 1 - EXHIBITORS TAB	Thank you for algring- in with your 4-H Online account. For your convenience, the managers of this france already imported some of your 4-H Online records. 4Henline We noticed you haven't yet registered for the fair. Go To Dashhourd Regis Registration 0
6. Choose the register an exhibitor button and click the	
green "Individual" box. There is no payment necessary during this process.	Do you want to register an Individual?



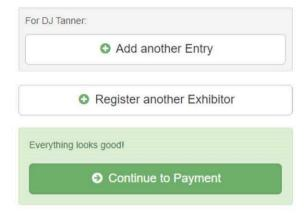
Choose the dot next to the name of the 4-H'er you would like to register and then click the green "continue" box.	New Individual Exhibitor
	Select an Existing person to continue
Please do not create any exhibitors from scratch, as you will not be able to add exhibits for the projects you are enrolled in.	Tanner, DJ 3/05/2007 - Age 15
	Cancel Continue
Answer any required questions and review the exhibitor registration information.	
	Personal Deteils Contact Info Address Questions Files Review
 Make any necessary corrections (using the edit boxes). Remember that any corrections made here DO NOT transfer back to your 4HOnline Account 	Please review the exhibitor registration. Continue to Entries •
transfer back to your 4normine Account	Personal Details Contact Info
10. If Additional questions are required by your county, complete the questions and then select the green	First Name DJ Email tannerfam@ncmail.com Last Name Tanner Home Phone 53539395555 Birthdate 3/05/2007 Cell Phone
"Continue" box	Gender Gell Phone Garrier
11. When you are taken back to the Exhibitor information page, click the green "Continue to Entries" button	Address
SECTION 2 - ENTRIES TAB	
Click the green "Add an Entry" box to the right of the exhibitor's name.	
	Terroer, DJ G Colden Strike Add on Entry
13. Click the green "Select" box next to the Department you would like to enter. Any departments that are not available for entry will be noted as "Not Available" with a	Choose Department and Division
short explanation.	County Only Livestock Beef Cattle
	Livestock Boer Goats Livestock Cat Livestock Dairy Cattle Salost Salost
Page	
Page 18	





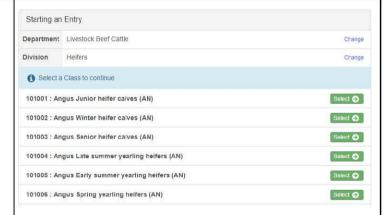
- 19. When each class entry is complete, you have 4 choices for what to do next:
 - a. If this exhibitor has more class entries to make, you can Add another Entry
 - b. If all class entries have been completed for one exhibitor, you can Register another Exhibitor in this family.
 - c. If all entries for all exhibitors in the family have been completed, Continue to Payment to finalize and submit your entries.
- **The payment section is a formality of the system. No payment is needed, but you must go through the steps to submit your entries.

What do you want to do next?

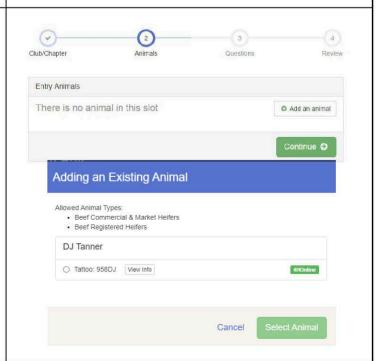


SECTION 3 - Animal Entries

20. The first two steps of selecting a department and division are similar. Once those elections are made, the exhibitor will be asked to first select a class.

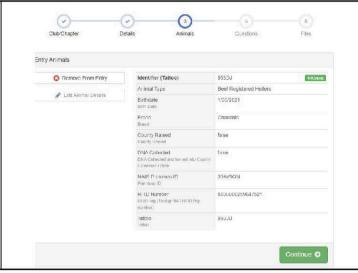


- 20. To register an animal entry from 4-H Online, you will select the white "add an animal" box during the entry process.
- 21. A list of those animals that you have previously ID'd in 4-H Online that are eligible for that class are listed. Select the circle next to the animal you would like to enter. Then select the green "Select Animal" box.
- **To enter a Cat, Dog, Rabbit, or Poultry, please select "Enter a New Animal Record", and complete all applicable fields on the screen.





- 22. All of the information about that animal will be pulled over from 4-H Online, so that you can check to make sure that is the correct animal. If you want to switch to a different animal, click on the "remove from entry" box. If it is correct, click the green "Continue" box.
- 23. This then takes you to answer any Additional Questions required for that entry (similar to Step 18).



SECTION 4 - PAYMENT TAB

***The payment section is a formality of the system. No payment is needed, but you must go through the steps to submit your entries. It is best to enter all entries for all exhibitors in your family before completing the Payment and submission steps.

- 26. Review your invoice, in either summary format or detail format. If it looks correct, click the green "Continue" box. If not, go back to the entries tab and fix what you need to.
- 27. Select the green "Continue box.
- 28. Continue to confirm and submit your entries. NOTE: Once you hit submit, you cannot edit your entries.
- 29. Click the Submit button to submit your entries.
- 30. You will receive a "Thanks!" message. You can choose the button to "Visit Dashboard" to see your entry.

You will receive an email from FairEntry after your entry has been submitted.

You will also receive an email from FairEntry letting you know if your entry was approved or rejected by the County Extension Staff. If part of your entry was rejected, a reason will be listed and you will be able to log in and fix the problem before submitting that entry again. Please contact the Ripley County Extension Office if you have any problems with this process at 812-689-6511 or email at ripleyces@purdue.edu



