10 Tips for Green Living at Home and Work

1. Water Conservation





Water Conservation in the Home

Appliances



Showering/Bathing

Water Conservation Practices

Bathroom Fixtures

63



Conserve Water in the Landscape

Water Specific Plants






Use Showhead Nozzle



Use Drip or Soaker Hoses



Collect Rainwater



Use a Car Wash

2. Conserve Energy



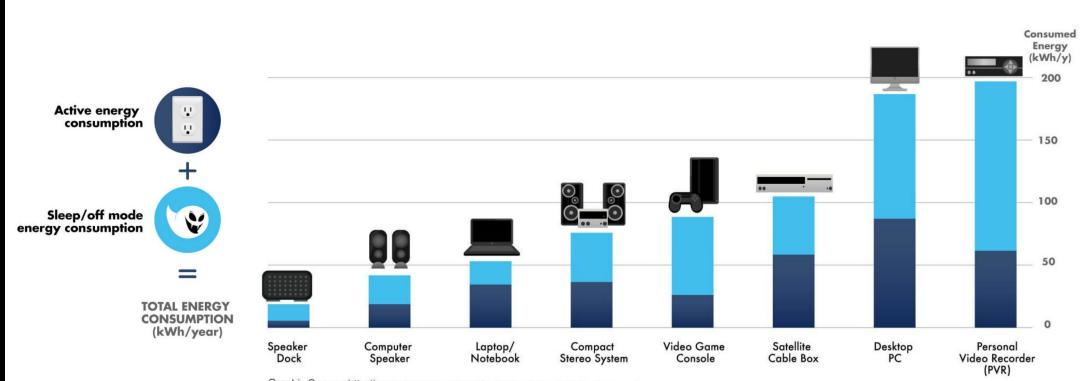
Energy Star Appliances and Windows

NERG

Home Insulation



Vampire Energy




Graphic Source: http://www.energy.gov.on.ca/en/empowerme/phantom-power/

via http://www.ce.org/CorporateSite/media/environment/Energy-Consumption-of-Consumer-Electronics.pdf

Unplug appliances




Turn off Power Strips



Energy-saving Timers



Programmable Thermostat



Clotheslines save energy



Ceiling Fans and Window Coverings





Energysaving Light Emitting Diode Lamps



Avoid drivethrus



Turn Engine Off



Pay Bills Online

3. Recycle, Reuse, Reduce Electronics Equipment



Electronics Gear



Electronics recycling

Electronics recycling

5



Rechargeable Batteries



Alkaline and zinc-carbon batteries

4. Recycle



5. Shop Local

Slow Food





Slow Flowers

6. Explore Buying Options



Reduce Packaging

WERN

WILKINSON



Carry A Shopping Bag

7. Monitor Your Trash



Reduce Yard Waste

8. CreateSustainabilityAwarenessin YourCommunities





9. Plant A Tree

10. Sustainable Landscape



Proper Maintenance: Mow High/Mulch Clippings



Throw the Dirt (Compost)

Vegetable Garden



Use Native Plants

Plant for Native Wildlife

Reduce or Eliminate Pesticide Use



Provide Water Source



Provide Water Source



Reduce Number of Fertilizer Applications



Sweep up Fertilizers and Pesticides from Pavement



Know What You Have Before You Treat It



Jo Ellen Meyers Sharp

- thehoosiergardener@gmail.com
- thehoosiergardener.com
- 5-Star reviews at greatgardenspeakers.com
- 4-season container plantings
- Garden coach
- Sign up for free, monthly, awardwinning newsetter: http://eepurl.com/gkfb91

