

# 2025 Home & Family Arts Show



## Benton County Fair





Dear Creative Friends of Benton County,

We would like to personally invite you to enter items into the Benton County Fair Home & Family Arts Open Show. All items are welcome! If it fits in the door and is made with your creativity, we would love to have it on display during the Benton County Fair. Projects will be on display in the South Event Hall.

### **Table of Contents**

Divisions	1
General Policy	2
Judging Guidelines	
Kids Corner	
Crafts	7-8
Woodworking	9
Display Only	9
Sewing	9-10
Needle Arts	
Foods	15-17
Canning	
Fine Arts	
Photography	21
Floral	22
Perfection of Bloom	22
Real Flower Arrangements	23
Potted Plants	23-24
Silk Flower Arrangements	24



### **Divisions**

**KIDS CRAFTS** WOODWORKING **SEWING NEEDLE ARTS FOODS CANNING** FINE ARTS **PHOTOGRAPHY FLORAL SEWING** 



### **General Policy**

Fair management and department chairpersons will not be responsible for loss or damage to articles exhibited, however precautions will be taken to promote safety of the entries.

### **Who May Enter**

- Open to everyone-no age restrictions
- 4-H members may participate but cannot enter the same item in both the 4-H Show and the Home & Family Arts Shows in the same year.
- All entries will be judged based on quality, except for children's categories that are judged by age.

### **Entry Classes**

- Separate classes are available for:
  - Novices
  - Professionals
- A professional is defined as someone who:
  - Actively teaches a skill or
  - Sells finished products with the intent to make a profit

### **Entry Information**

- Unlimited Entries: exhibitors can submit as many items as they wish
- Original Work: each item must be created entirely by the exhibitor, unless the rules for a specific category say otherwise
- Recent Creations: entries must have been made within the last three years, unless a specific category has a different requirement
- No re-entries: items previously shown in the Benton County Home & Family Arts shows are not eligible to be entered again.
- <u>Functional Presentation</u>: items should be presented as they were meant to be used (e.g. a table cloth should be displayed
  on a table,
  - not folded; a framed painting should be hung or propped.)

### **Display Only**

- Display Only articles are for exhibit only, not to be judged
- May be entered by the creator, or a friend or family member of the creator.

### **Entry Fees**

- Children's Entries Age 12 & Under FREE
- All Other Entries:
  - \$1.00 each up to 5 entries
  - Unlimited entries \$5.00
- Payment Methods:
  - Cash
  - Checks payable to <u>Benton County Fair Board</u>

### **Entry Check-in**

- New location: South Event Hall
- Friday, July 11 5:00 p.m. 7:00 p.m. and Saturday, July 12 8:00 a.m. 12:00 p.m.

### **Entry Check-out**

- All entries will be checked out Sunday, July 20 from 4:00 p.m. 7:00 p.m.
- Any articles left after 7:00 p.m. will not be the responsibility of the Benton Fair Board or the Home & Family Arts Committee





### <u>**Judging Guidelines**</u>

- Qualified professional judges will conduct all judging
- Participant names will be concealed during judging
- No awards will be given to exhibits deemed unworthy, even if there is no competition in the category
- Judges will evaluate entries based on:
  - workmanship
  - o preparation for exhibit
  - suitability for intended purpose
  - beauty and originality of design
  - harmony of color and materials
- Original works take precedence over copies for grand champion judging
- Judges may provide written comments to help exhibitors improve
- The committee or judge may reclassify entries if in the wrong category
- Judges' decisions are final
- Crafts, Woodworking, Sewing, Needle Arts, Fine Arts and Photography will be closed judging
- Foods, Canning, Perfection of Bloom, Flower Arrangements and Potted Plants are open judging
  - Food may be picked up as soon as judging is completed. Items left will be donated.

### **Awards**

- Entries will be judged as blue, red, or white ribbon work
- Entries not receiving a blue, red, or white ribbon may receive a participation ribbon
- Champion and Reserve Champion ribbons will be awarded at the judge's discretion
- If awarded, exhibitor will receive a \$10 award

### **People's Choice Awards**

Everyone will have the opportunity to vote for your favorite entry in each category.

Make your voice heard - cast your vote and support your favorites!



\_\_\_\_\_•

### Kids Corner at the Fair

Levels: Age 6 and under Ages 7 to 12

### Class KC - Kid's Crafts

201 Ceramics - items made from molds & painted by exhibitor

202 Pottery - hand built clay pieces

203 Weaving - hot pads, baskets, other items

204 Yarn Creations

205 Scrapbooking - one page front and back or entire book

206 Models

207 Ornaments

208 Perler Beads (plastic beads melted together with an iron)

209 Jewelry

210 Christmas

211 Foam Art Creations

212 Recycled Art Creation

213 Other



### Best Kid's Craft Award

### Class KF - Kid's Foods

201 Cakes 205 Decorated Cake or Cupcakes (3 for display)

202 Breads 206 Other

203 Cookies 207 Fresh Vegetable - plate of 6 or 1 large item

204 Candy

**Best Kid's Food Award** 



### Class KFA - Kid's Fine Arts

201 Drawing

202 Painting

203 Clay

204 Sculpture

205 Fiber/Weaving

206 Print

207 Multi-media

208 Photography - single photo

209 Other

- art work does not need to be ready to hang
- if previous 4-H project, please remove all labels

### **Best Kid's Fine Arts**

### Class KFL - Kid's Floral

201 Large Bloom - one large, any variety

202 Small Bloom - set of 3, one variety

203 Fresh Arrangement


204 Potted Arrangement

205 Sild Arrangement

206 Other



### **Best Kid's Floral Award**





### Class KN - Kid's Needle Arts

201 Knitting

202 Crocheting

203 Needlepoint Cross-stitch

204 Plastic Canvas

205 Latch Hook

206 Christmas

207 Cross-stitch

208 Other



Best Kid's Needle Art Award

### Class KS - Kid's Sewing

201 Any Kid's Sewing



**Best Kid's Sewing Award** 

### Class KW - Kid's Woodworking

201 Woodworking - any woodworking or carved pieces



Best Kid's Woodworking Award

\_\_\_\_\_•

### **Domestic Arts Department**

### Class C - Crafts: Adult Crafts - 13 & up

100 Leather

101 Basketry

102 Other Types of Baskets

103 Dolls & Soft Sculpture

104 Toys

105 Decoupage

106 Jewelry

107 Handmade Flowers

108 Ceramics

109 Plaster Craft

110 Macrame

111 Stenciling

113 Stained Glass

114 Decorations for Holiday

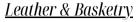
115 Calligraphy

116 Beaded Crafts

117 Household Decorations

118 Wood Decorations - ornamental, wall, other

119 Potpourri Item



Beginner: 1 - 5 years experience

Advanced: 11+ years experience

*Intermediate:* 6 - 10 years experience

Professional









### Class C - Crafts: Adult Crafts - continued

- 120 Painted Sweatshirt
- 121 Decorated Clothing
- 122 Christmas at the Fair any medium or material
- 123 Pottery
- 124 Weaving
- 125 Scrapbooking
- 126 Stamping
- 127 Items made from recycled materials
- 128 Braided Rug
- 129 Woven Rag Rug
- 130 Latch Hook from kits
- 131 Latch Hook original
- 134 Needle Punch Rug or item
- 135 Tied Throw Blanket (fleece)



## Best of Crafts Champion Ribbon & Certificate Reserve Champion Ribbon



### Class W - Woodworking

001 Refinishing & Rebuilding Furniture

002 Woodworking

003 Wood Turning

004 Wood Sculpture

005 Carving

006 Wood Toys

007 Wood Burning

008 Christmas

009 Professional

010 Other



### **Best of Woodworking Champion Ribbon & Certificate Reserve Champion Ribbon**

### Class DO - Display Only

Articles for exhibit only - not to be judged.

001 General

### **Class S - Sewing**

Items may have been worn but needs to be clean and pressed.

001 Infant

002 Child

003 Adult





### Class W - Sewing - continued

004 Home Decor

005 Personal Accessories

### **Most Innovative Sewing Project Award**

This award is given in memory of Linda Nally for a sewing project using the most unique repurposed items

### **Best of Sewing**

### **Champion Ribbon & Certificate**

### **Reserve Champion Ribbon**

### Class N - Needle Arts

Articles entered for competition must have been made by the exhibitor within the last three years, with the exception of tablecloths, bedspreads, afghans, and quilts. For quilts, the quilting does not need to be done by the exhibitor.

### **Knitting**

001 Clothing

002 Accessories - scarf, hat, mittens, etc.

003 Afghan

004 Knitted Lace

005 Knitted Doily

006 Kitchen Accessories

007 Garment made from knitting machine

009 Christmas

010 Other





\_\_\_\_\_•

### Class N - Needle Arts - continued

### **Crocheting**

011 Clothing

012 Accessories - scarf, hat, mittens, etc.

013 Afghan

014 Tablecloth

015 Accessories - potholders, dishcloths, etc.

016 Broomstick Lace Article

017 Handmade Lace

019 Doilies

020 Crocheted Doll

021 Christmans

022 Other



## Best Yarn Needle Art Champion Ribbon & Certificate Reserve Champion Ribbon

### **Needlepoint**

023 Picture, Pillow, or Wall Hanging - made from a kit

024 Picture, Pillow, or Wall Hanging - original

025 Purse

026 Personal Item - eyeglass case, belt, etc.

027 Chair Seat or Back of Chair





### Needlepoint - continued

028 Sampler

029 Plastic Canvas

030 Christmas

031 Other

### **Crewel**

032 Picture, Sampling, or Wall hanging

033 Christmas

034 Other

### **Embroidery or Stamped Cross Stitch**

035 Pillow cases, placemats tablecloth

036 Picture or Sampler

037 Needle Punch

038 Candle Wicking, Chicken Scratch

039 Machine Embroidery Item

040 Christmas

041 Other


### **Counted Cross Stitch**

042 Samplers & Pictures

043 Counted with Beads

044 Pillows, Garments, Breadcloths







### Counted Cross Stitch - continued

045 Use of waste canvas of garment

046 Christmas

047 Other

### Other Counted Threadwork

048 Hardanger

049 Huckweaving

050 Swedish Weaving

051 Christmas

087 Other

## Best Thread Needle Art Champion Ribbon & Certificate Reserve Champion Ribbon

### **Quilts**

Please specify if professionally quilted by someone else

300 Pieced - hand quilted

301 Pieced - machine quilted

302 Pieced - hand and machine quilted

303 Hand Pieced

304 Applique - hand quilted

305 Applique - machine quilted

306 Applique - hand and machine quilted



### 

### **Quilts-continued**

Please specify if professionally quilted by someone else

- 307 Applique
- 308 Quilt made by multiple techniques or machines
- 309 Patchwork Quilted Pillow hand quilted
- 310 Patchwork Quilted Pillow machine quilted
- 311 Applique Pillow hand quilted
- 312 Applique Pillow machine quilted
- 313 Comforters tied
- 314 Quilted Items
- 315 Christmas
- 316 Miniature Quilts less than 12 inches, specify if hand, machine quilted or both
- 317 Wall hangings greater than 12 inches in any direction and ready to hang, specify if hand machine quilted or both
- 318 Baby Quilt
- 319 Quilted Clothing
- 320 Lap Quilt
- 321 Other

Best Quilted Needle Art
Champion Ribbon & Certificate
Reserve Champion Ribbon



### Class F - Foods

### FOOD SAFETY RULE FOR IN COUNTY AND STATE-WIDE COMPETITIONS from Purdue University

### **Baked Product**

- Filling, frosting, glazing, pie filling, and meringue, whether uncooked or cooked, are <u>not permitted</u> to contain cream cheese, whipped cream, milk or eggs, pasteurized eggs. Eggs cooked to 160° may be used.
- Home-canned fruits, vegetables or meat are <u>not permitted</u> in baked products.
- Recipe cards must be provided that show which ingredients were used in
  each part of the product. Each recipe must be printed or typed on a recipe
  card no larger than a half sheet of paper, covered in plastic or placed in a
  ziploc bag and attached to the product. If the card is not present, the entry
  will not be judged due to food safety and allergy avoidance reasons. Do
  not put the exhibitor's name on the recipe card.
- Contestants should carefully wash their hands and make sure that their hands do not have any open cuts while preparing food. Baked products should be transported and stored in chilled cooler (40° F).
- Food items can be on or in disposable or non-disposable containers. Do not use meat styrofoam trays from grocery stores.
- A sample of cake, coffee cake or pie will remain on display. If you want to take home your remaining food items they must be picked up when judging is complete.

<u> </u>	S&>	<b>&gt;</b> ——•

### **Baking**

001 Cakes

002 Coffee Cakes - no yeast

003 Other Cakes & Dietetic Cakes

004 Quick Bread

005 Fancy Yeast Bread

006 Yeast Bread - loaf of white

007 Yeast Bread - loaf other than white

008 Yeast Bread - bread machine

009 Yeast Rolls - 6

010 Sweet Rolls - 6

015 Muffins

016 Corn Bread - 6

017 Other Breads & Dietetic Breads

018 Pie - one or two crust, regular or dietetic. No eggs or milk.

019 Cookies - any type - 6

020 Christmas

027 Box Mix Adaptations - baked product using a box mix as an ingredient. Cake or cookie.

### Best of Baking 001 - 027 Champion Ribbon & Certificate Reserve Champion Ribbon







### **Candy and Decorated Cakes**

Decorated cakes will be judged on decoration only, so pans or boxes may be iced.

- 028 Any type of candy 6 pieces
- 029 Christmas
- 030 Decorated Cake professional
- 031 Decorated Cake amateur
- 032 Decorated Cupcakes

### Best of Baking Candy & Decorated Cakes Champion Ribbon & Certificate Reserve Champion Ribbon

### <u>Class F - Foods - Canning</u>

### <u>Judging Guidelines from Ball</u>

We recognize the following guidelines as authorities in safe food preservation and recommend using package instructions and Ball books listed.

Ball Blue Book Guide to Preserving Ball Complete Book of Home Preserving USDA Complete Guide to Home Canning

- Entries must be labeled with product name, date of preparation, processing method used and processing time.
- Please put rings on the jars for safety
- All preserved foods must have been prepared within a one-year period prior to the judging date.
- Late seasonal vegetables and fruits, such as tomatoes and peaches can be from last vear.
- Judges do not taste preserved foods as part of the Ball Fresh Preserving Award Judging.

**1**7

### <u>Judging Criteria</u>

### Filled Jar

- <u>Headspace</u> must correspond to instructions on the jar and lid packaging or the reference guides listed. The top of the finished recipe or liquid covering produce should provide adequate headspace as stated in approved guidelines.
- <u>Air bubbles</u> must e kept to a minimum. Gas bubbles denote spoilage: they are identified by movement of bubbles to the surface of the product while the jar is stationary.
- <u>Bands</u> should remain in place to transport preserved food. Remove band carefully to determine if the headspace is correct. Replace hands for product display.

### **Heat Process**

- Methods used to heat process foods must comply with current preserving guidelines
  as stated in the approved reference guides. The boiling water process for acid foods
  and steam pressure process for low acid foods are the only recommended methods to
  heat process foods for shelf storage.
- Times for heat processing preserved foods correctly vary depending on each specific recipe or food type. Processing times must be in agreement wit those listed in the approved reference guides.


### **Product Appearance**

- <u>Produce</u> should be free from blemishes, stems, pits and peels. Some recipes may state stems, pits and peels are not removed. This is acceptable if the recipe is in keeping with all other preserving guidelines.
- <u>Liquid</u> must be clear and free from small particles unless there are ingredients added to the recipe that would naturally affect its clarity.
- <u>Color</u> of the finished product should b as close to its natural characteristics as possible or standard for the cooked product.
- <u>Texture</u> is affected by heat processing; however, the finished product should not appear over-cooked or broke down.
- <u>Ingredients</u> should retain their shape and size based on the type and preparation method. Cut pieces, of uniform size, should be packed evenly in the jar, yet allow adequate room for liquid to circulate throughout the jar.
- <u>Safety</u> is of utmost importance. An entry exhibiting spoilage or not in compliance with judging guidelines must be dis qualified.

<b>-</b>	<i>~~~~~~~~~~~~~~~~~~~~~~~~~~~~~~~~~~~~~</i>	<i>∞</i> —	•

### **Canning**

039 Pickles - whole	045 Beets	051 Salsa
040 Pickles - sliced	046 Carrots	052 Canned fruits or fillings
041 Relish	047 Vegetable soup	053 Jelly
042 Green beans	048 Spaghetti sauce	054 Jam
043 Tomatoes	049 Other vegetables	055 Marmalades and butters
044 Tomato juice	050 Catsup	056 Meat, canned
	_	066 Other



## Best of Canning Champion Ribbon & Certificate Reserve Champion Ribbon

### Fresh Vegetables

067 One single plate of one kind of vegetable - 6 items

068 Largest vegetable - 1 item

### Best Fresh Vegetable Plate Certificate Best Large Vegetable Certificate

### Gifts from the Kitchen

069 Jar mixes - display as you would give as a gift

070 Kitchen craft - using herbs, spice sachets, dried vegetables

071 Caramel corn - display 1 pint include recipe

072 Snack mix - display 1 pint and include recipe

### Best Gift from the Kitchen Certificate





### Fine Arts Department

- Pictures must be wired, framed and matted for hanging. Signatures on paintings must be covered. Entries with wet frames or canvases are not acceptable. Pictures that do not meet the specifications will be dropped a letter grade.
- You may enter more than one exhibit in a class or medium. Keep in mind they will be judged against each other.
- All entries will be classified in the age division on the entry tag. Names on entry tags will be covered during judging.
- The term 'original' is defined as those works that are not copies from any other previous picture, photograph, sketch, print or drawing that is not your own. Traced designs are not original. Paint by number is not allowed.
- Kits, molds and patterns are not acceptable.
- Any copy or near copy of any entry previously shown by an exhibitor at the Benton County Fair may not be entered.
- Written descriptions are needed for each item. This will help with judging and placing ribbons on entries.

Example: Still Life of Blue Birds (type and color)

### **Age Divisions**

Division 1 - Young adults ages 13 -18

Division 2 - Intermediate age 19+

Division 3 - Advanced, Teachers or Professionals



### —*~*

### Class FA - Fine Arts

001 Oil	011 Oil Pastels	021 Carving
002 Acrylic	012 Crayon	022 Modeling
003 Water Color	013 Markers	023 Wheel Thrown Pottery
004 Tempera	014 Colored Pencils	024 Assembled
005 Pen & Ink	015 Combination of medium	025 Realistic
006 Brush & Ink	016 Relief	026 Folk Art
007 Pencil	017 Intalglio	027 Fabric
008 Charcoal	018 Lithograph	028 Reverse Glass Painting
009 Chalk	019 Silk Screen	029 On Stain Glass
010 Pastel	020 Lino Print	030 Other



### Best Fine Arts Champion Ribbon & Certificate Reserve Champion Ribbon & Certificate



031 Black and white 35 mm or digital

032 Color - 35 mm or digital

033 Manipulated - computer enhance or Photo Shop used

Best of Photography
Champion Ribbon & Certificate
Reserve Champion Ribbon & Certificate



### •—

### **Floral Department**

- Allowing multiple entries per person per numbered section as long as they are different varieties. All entries must be garden grown materials.
- Clear marble gems are acceptable in vases for weight and holding the stem upright.
- Use clear glass container only.
- Use an appropriate size vase or jar to hold the stem of flowers.
- Please remove foliage below the water line.
- Remove pollen when possible.
- It is not recommended to bring blooms in an antique or valuable vase or container.
- Blue, red or white participation ribbons will be awarded. Prize awarded in each class.

### Class BL - Perfection of Bloom

Perfection of Bloom means the bloom (flower head) is symmetrical, not over mature, is true to type with a fairly long stem bearing healthy foliage.

\*Please list the variety of flower on your entry form.

001 Any Annual - one bloom, one variety

002 Any Perennial - one bloom, one variety

003 Herbal specimen - one annual variety

004 Herbal specimen - one perennial variety



**Champion & Reserve Champion Ribbons** 

### Class RFA - Real Flower Arrangements

Flower arrangements will be judged for design, suitability of flowers to container, quality of flowers, color harmony and general appearance.

- 001 Miniature arrangement not to exceed 6" in any dimension
- 002 Patriotic arrangement using red, white & blue colors flowers or vase
- 003 Dinner table arrangement
- 004 All white arrangement
- 005 Arrangement in utility container sugar bowl, pitcher
- 006 Arrangement of assorted flowers in basket
- 007 Arrangement using dried flowers
- 008 Arrangement using fresh roadside material in a suitable container
- 009 'Demolition Derby' fresh material in any metal container
- 010 'Livestock Judging' fresh foliage and/or flowers in any appropriate 'livestock' container
- 011 Christmas

### **Champion & Reserve Champion Ribbons**

### **Class PP - Potted Plants**

- 001 Foliage specimens one specimen
- 002 Vines one specimen English Ivy, German Ivy, etc.
- 003 Flowering potted plants
- 004 Planters planters containing at least 3 plants with two or more species. Planter not to exceed a length of 15".
- 005 Hanging basket or bag





### Class PP - Potted Plants-continued

006 Cactus

007 Christmas

009 Other

### **Champion & Reserve Champion Ribbons**

### <u>Class SFA - Silk Flower Arrangements</u>

001 Bouquet

002 Corsage or boutonniere

003 Arrangement

004 Arrangement - over 12" tall

005 Other



Champion & Reserve Champion Ribbons



### The Home & Family Arts Show will be in the South Event Hall

(new budling at front of the fairgrounds)

Entry Check-in: Friday, July 11 5-7:00 p.m. Saturday, July 12 8 a.m.- Noon

Food entries should be picked up when judging is completed on Saturday afternoon. Items left will be donated.

**Entry Check-out:** Sunday, July 20 4:00 p.m.- 7:00 p.m.

Any articles left after 7:00 p.m. will not be the responsibility of the Fair Board or the Home & Family Arts Committee.

### **Volunteers Needed for the Home & Family Arts Show!**

Would you be willing to donate a few hours of your time to help make the CALL for VOLUNTEERS

Home & Family Arts Show a success?

We're looking for volunteers to assist with:

-Entry check-in

-Judging support

-Check-out

-Sitting in the building during fair hours

Shifts are 3 hours long, beginning at noon on Tuesday, July 16 through Sunday, July 20. If you're available to help, please contact Jane Smith at 765-366-7050 or call the Extension Office at 765-884-0140.

Your help makes a big difference—thank you!

